

HANDCRAFTED

GARAGE DOORS



America's Favorite Garage Doors®









the difference is in the details

The exquisite level of workmanship and attention to detail is present in each and every handcrafted Clopay wood door.

From a one-of-a-kind Custom Reserve®

Collection door to our Classic raised panel designs, you can count on Clopay to design and build a door perfect for your home.

peace of mind

It is no surprise that Clopay's wood doors have earned the Good Housekeeping Seal. Our meticulous attention to detail, coupled with the finest craftsmanship in the industry, results in long-lasting beauty and durability.









skillfully crafted

Our wood collection garage doors are crafted from the finest wood species and built with pride in the U.S.A. Harvested from sustainable and naturally fallen forestry, each door is designed and built to create a unique and artistic addition to your home.


















CONTENTS

	RESERVE® COLLECTION
12	LIMITED EDITION SERIES
16	CUSTOM SERIES
20	SEMI-CUSTOM SERIES
	CLASSIC™ WOOD COLLECTION
26	MODEL 44
28	MODELS 20 & 10
29	MODEL 33
	WOOD COLLECTION OPTIONS
32	WOOD OPTIONS
34	FACTORY PAINT FINISH
36	FACTORY STAIN COLORS
40	DECORATIVE HARDWARE
42	SPECIALTY GLASS



RESERVE® COLLECTION

LIMITED EDITION series

Distinguish your home with Clopay's Reserve® Collection Limited Edition Series, a line of eight insulated wood door styles built with exacting detail and craftsmanship by skilled artisans, using our proven 5 or 4-layer construction method for exceptional beauty, durability and energy efficiency.

OORS THAT TAKE YOU A MORE BEAUTIFU

- Handcrafted 5 or 4-layer wood construction with polystyrene insulation provides a durable and energy efficient door. R-value 5.9*.
- Built with a swing-out appearance and convenient upward-acting operation.
- Windows available in true divided or simulated divided window designs with clear glass standard. Many glass options are available. See page 43 for options.
- Handcrafted coped overlays are standard with true divided window designs. Non-coped overlays are standard with simulated divided windows.
- Heavy-duty hinges, rollers and track provide smooth, quiet, long-lasting operation.
- Unique one piece drip cap design keeps water from flowing behind grooved overlays for improved durability.
- Vinyl weatherseal with optional aluminum weatherseal retainer helps seal out the elements and protect the bottom of the door.
- All doors can be factory primed, finished painted white or factory stained. See pages 36-39 for staining options. Custom stain and paint colors also available.
- Doors come standard with Spade handles and step plate. Optional decorative hardware shown on page 40.

*Calculated door section R-value is in accordance with DASMA TDS-163.



DESIGN 1



DESIGN 5

Window/Top Sections

Redwood

Fir



To view additional designs, windows and top sections available, please visit www.clopay.com.

Lt. Cedar

Mixed Cedar

Wood Options

BASE FACE MATERIAL



OVERLAYS

Meranti

Dark Cedar



DESIGN 2



DESIGN 3



DESIGN 4



DESIGN 6



DESIGN 7



DESIGN 8

Design Options



DENTIL SHELF



COPED EDGES



NON-COPED EDGES



TRUE DIVIDED LITE

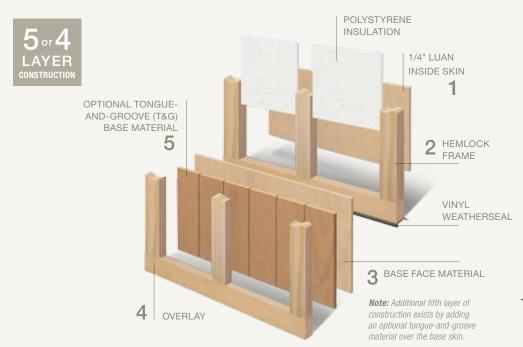


SIMULATED DIVIDED LITE



PAINT
LIMITED
1 YR
WARRANTY

LIMITED 2 YR WARRANTY





RESERVE® COLLECTION

CUSTOM — series —

Working from a professional drawing or just a sketch on a notepad, Clopay can create the doors you've only imagined, with windows or without, in woods like Knotty Alder, Spanish Cedar, White Oak, Ironwood and African Mahogany. Each Reserve® Collection Custom Series door is handcrafted from the material of your choice using your precise specifications. And since these are upward-acting doors, operation is simple and convenient.

YOU DREAM IT, WE BUILD IT

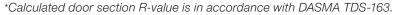
- Working from a professional drawing or just a sketch on a notepad, Clopay can create the perfect door for you.
- Unlimited custom designs, unlimited wood species and a wide variety of stain and finish options create a one-of-a-kind door. Custom stain and paint colors also available.
- Specialty woods, such as reclaimed wood, can also be used to build your dream door. The canvas is yours!
- Doors can be built to have a convenient upward-acting operation or an authentic swing-out operation.
- Handcrafted 5 or 4-layer wood construction with polystyrene insulation provides a durable and energy efficient door. R-value 5.9* See page 15 for construction illustration.
- Premium grade hardware, rollers and track assure smooth, quiet, long-lasting operation.
- Unique one piece drip cap design keeps water from flowing behind grooved overlays for improved durability.



EXAMPLE 1



EXAMPLE 5











EXAMPLE 3



EXAMPLE 4



EXAMPLE 6



EXAMPLE 7



EXAMPLE 8





RESERVE® COLLECTION

SEMI-CUSTOM series

Add the beauty and value of a Clopay Reserve® Collection Semi-Custom door to your home, a line of six authentic, all-natural wood door styles that will enhance the character of your home.

HANDCRAFTED CARRIAGE HOUSE WOOD DOORS

- Handcrafted 2-layer non-insulated wood doors in authentic carriage house designs.
- Built with a swing-out appearance and convenient upward-acting operation.
- Available in 3 wood species. All stain grade wood rails, stiles and panels are made from Redwood, Cedar or Hemlock.
 Hemlock (smooth and grooved) doors have Hemlock stiles and rails with exterior grade MDO plywood panels.
- True divided windows with clear glass are standard. Obscure and insulated glass options are also available. See page 43 for options.
- All doors can be factory primed, finished painted white or factory stained. See pages 36–39 for staining options. Custom stain and paint colors also available.
- Vinyl weatherseal with optional aluminum weatherseal retainer helps seal out the elements and protect the bottom of the door.
- Doors come standard with Spade handles and step plate. Optional decorative hardware shown on page 40.



DESIGN 1




DESIGN 5

Window/Top Sections



To view additional designs, windows and top sections available, please visit www.clopay.com.

Wood Options



Paint Grade doors cannot be stained



DESIGN 2



DESIGN 3

LUAN BACKER



DESIGN 4



DESIGN 6



Reserve® Collection Semi-Custom Series Design 4 with REC14 Window Design; Factory stain finished in Dark Oak

LIMITED

1 YR
WARRANTY

LIMITED

1 YR
WARRANTY

STAIN

LIMITED

2 YR

WARRANTY

LAYER WOOD

WOOD

RAIL & STILE CONSTRUCTION

VINYL WEATHERSEAL



CLASSIC* WOOD — collection —

Add the beauty of natural wood to your home with a handcrafted door from Clopay's Classic™ Wood Collection. This collection features traditional raised, recessed and flush panel styles that complement most homes.



Window/Top Sections



Designer inserts constructed of carved wood. Additional double width door designs available. To view additional designs, windows and top sections available, please visit www.clopay.com

Wood Options



CLASSIC™ WOOD COLLECTION

MODEL 44

RAISED PANEL WOOD DOORS

- 1-3/8" heavy-duty stile and rail construction. Wood species include Redwood, Cedar and Hemlock.
- Handcrafted short or long raised panels in Redwood,
 Cedar, Hemlock (stain grade) or MDF (paint grade).
- Multiple panel and section configurations available.
 See your Clopay Dealer for details.
- All doors can be factory primed or finish painted White.
- Six factory finished stain options are available on all stain grade wood species, resulting in stain colors that complement most home trim and entry door colors. See pages 36–39 for staining options.



SHORT PANEL



LONG PANEL









CLASSIC™ WOOD COLLECTION

MODELS 20 &10

RECESSED PANEL WOOD DOORS

- Handcrafted 1-3/8" section thickness with stile and rail construction in Hemlock.
- Model 20 offers Luan or Rough Sawn Fir panels, both available in stain grade or paint grade options.
- Model 10 features paint grade Hardboard panels.
- Multiple panel and section configurations available.
 Visit www.clopay.com for details.
- All doors can be factory primed or finish painted White.
 Custom stain and paint colors also available.
- Six factory finished stain options are available on all stain grade wood species, resulting in stain colors that complement most home trim and entry door colors. See pages 36–39 for staining options.





20 LONG PANEL

Window/Top Sections



Designer inserts constructed of carved wood on Model 20 and
White ABS with UV resistant capstock on Model 10.
To view additional designs, windows and top sections available, please visit www.clopay.com

Wood Options



MODEL 20 Solid or Finger-Jointed Hemlock Frame



10

MODEL 10
Finger-Jointed Hemlock Frame



CLASSIC™ WOOD COLLECTION

FLUSH PANEL WOOD DOORS



FLUSH PANEL SMOOTH LUAN

- Three-layer construction with polystyrene insulation sandwiched between interior and exterior boards. Interior Luan. R-value 5.9.*
- Heavy-duty 1-5/8" section thickness.
- Exterior wood options include Smooth Luan and Rough Sawn Fir.
- All doors can be factory primed finish painted White, or factory stained. Custom stain and paint colors also available.
- Six factory finished stain options are available on all stain grade wood species, resulting in stain colors that complement most home trim and entry door colors. See pages 36-39 for staining options.

*Calculated door section R-value is in accordance with DASMA TDS-163.



FLUSH PANEL **ROUGH SAWN FIR**

Window/Top Sections



To view additional designs, windows and top sections available, please visit www.clopay.com





Warranties shown for Classic[™] Wood Collection Models 20, 10 & 33.


Wood Options





Smooth Luan

Rough Sawn Fir





WOOD COLLECTION — options—

Enhance the curb appeal of your home with our numerous material, paint and stain options. Choose decorative hardware that coordinates with other elements of your home and specialty glass options to create that one-of-a-kind look.

WOOD OPTIONS

LIMITED EDITION SERIES

OVERLAY OPTIONS



BASE OPTIONS



SEMI-CUSTOM SERIES

STILE/RAIL AND PANEL OPTIONS



CLASSIC™ WOOD COLLECTION

STILE/RAIL AND PANEL OPTIONS




FACTORY PAINT FINISH





Sherwin-Williams® SuperPaint® is formulated with Advanced Resin Technology. It offers outstanding adhesion and color retention, resisting frost in cold conditions and fading, chalking, peeling and blistering in hot and humid conditions.





With Clopay's factory finish white paint option, your wood door arrives primed, painted and ready to install. We've eliminated the extra expense of hiring a contractor to finish the door on-site and the added worry that the job will be done right. You have peace of mind knowing that the door is stored and finished according to Clopay warranty guidelines for a durable, flawless, vibrant finish that is worthy of the most discriminating close-ups.



FACTORY STAIN COLORS



With Clopay's factory stain finish option, your door arrives beautifully stained using the highest quality methods and materials, ready to install. Available in six stain colors on all stain grade wood species, doors are finished with one layer of Sikkens Cetol® 1 stain basecoat and two layers of Cetol® 23 Plus resin top coat, resulting in an elegant satin finish. Factory finished stained wood doors must follow Clopay's maintenance instructions that are provided with every door and can be found on www.clopay.com.



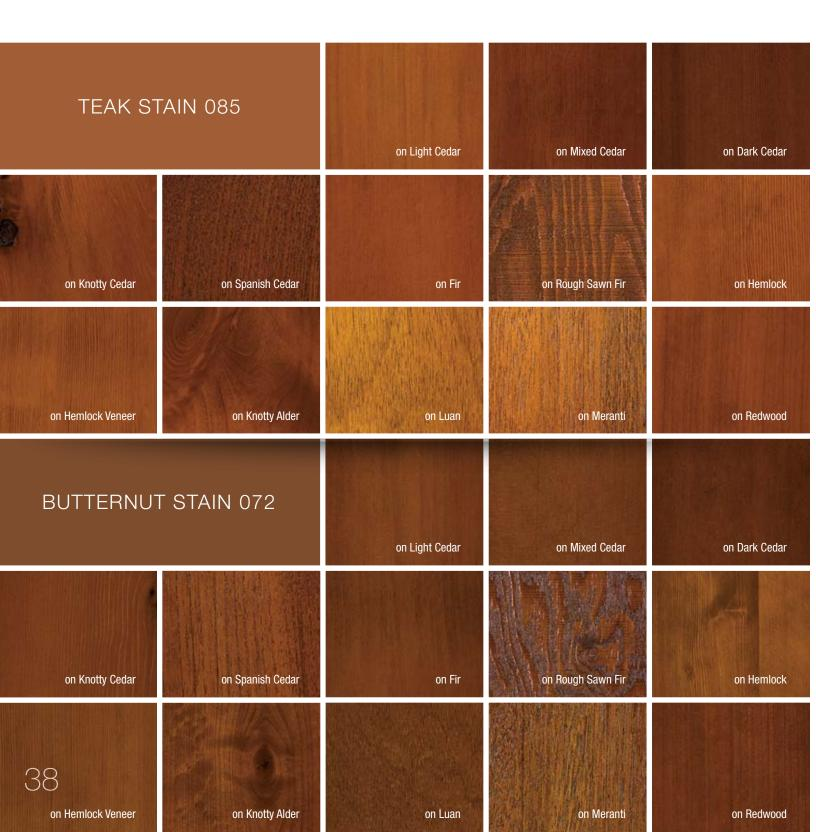


Sikkens brand of premium woodcare products enhances the beauty and provides superior protection for your Clopay garage door. Prefinished wood doors have three coats of Sikkens Cetol® wood finish and are available in six factory finished colors.



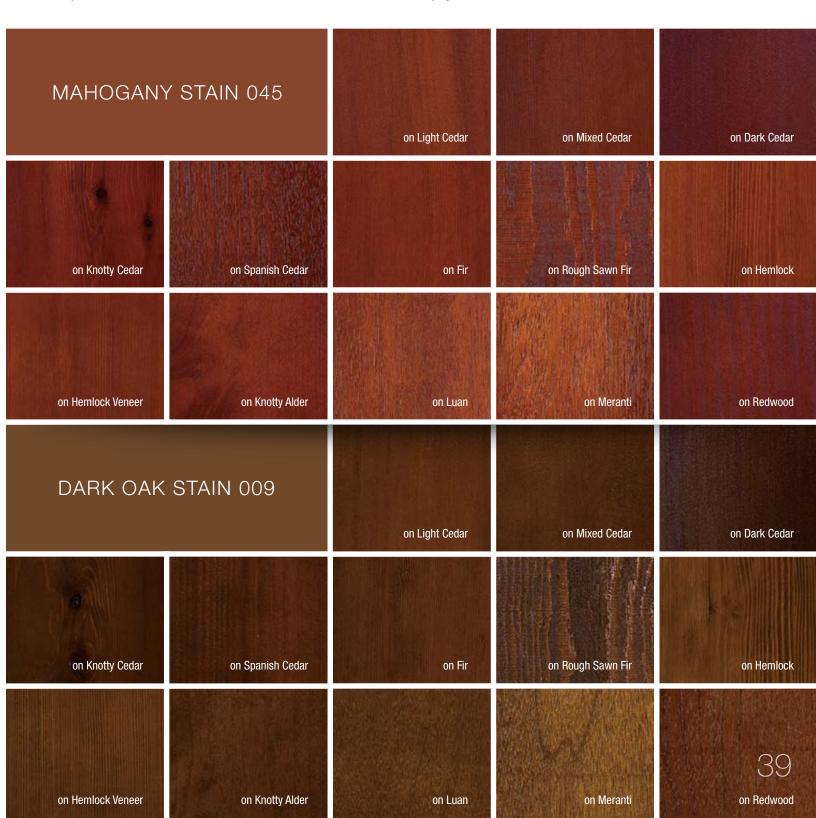
NATURAL OAK 005		on Light Cedar	on Mixed Cedar	on Dark Cedar
on Knotty Cedar	on Spanish Cedar	on Fir	on Rough Sawn Fir	on Hemlock
on Hemlock Veneer	on Knotty Alder	on Luan	on Meranti	on Redwood
CEDAR STAIN 077		on Light Cedar	on Mixed Cedar	on Dark Cedar
on Knotty Cedar	on Spanish Cedar	on Fir	on Rough Sawn Fir	on Hemlock
on Hemlock Veneer	on Knotty Alder	on Luan	on Meranti	37 on Redwood

FACTORY STAIN COLORS



Finishing, Maintenance and Care

Proper care and maintenance are imperative to the appearance, longevity and performance of a Clopay wood door. The door must be properly finished prior to installation for the warranty to be valid. If the door is not painted or stained by Clopay, it is required that the door (inside, outside and all edges) be primed and painted with a high quality exterior paint or stained with a penetrating stain that is mildew and UV resistant and water repellent. The door may need to be stained or painted every 1–2 years depending on the exposure to sunlight and moisture. Inspect your Clopay wood door every 6 months to ensure the finish has not deteriorated. Complete finishing and maintenance instructions are provided with the door and are also available online at www.clopay.com.



DECORATIVE HARDWARE

STANDARD





Spade Step Plate Spade Lif Handles

Attractive black powder coated handles and step plates are provided standard on Reserve® Collection doors to further enhance the carriage house design. Optional antique black iron hardware, including handles, operable L-Keylocks, strap hinges, door knockers and clavos are available to provide the look of a classic carriage house door.

OPTIONAL



Fleur de Lis Handles



Decorative Handles with Keyholes



Spear Lift Handles



Fleur de Lis Step Plate



Fleur de Lis Strap Hinge*1



Sliding Bolt



.

Spear Strap Hinge*



Spade Strap Hinge*

Complements Standard Spade Lift Handles

and Spade Step Plate



Round Resin Clavos*



Lion's Head Door Knocker



Olde Door Pull Handles



Diamond Resin Clavos*



Ring Door Knocker



Gate Latch Handles



Escutcheon Plates



Ring Knocker with Plate



Mediterranean Strap Hinge*†‡



Tuscan Strap Hinge*†‡

^{*}Door may not open properly if installed near the top depending on opening dimensions and lift type. See your Clopay Dealer for more details. †Not available on Semi-Custom Series. ‡Hardware may not fit on all door designs.





SPECIALTY GLASS OPTIONS


Optional specialty glass, including Seeded, Rain, Obscure and Frosted Gluechip, are available on all Reserve® Wood Collection models to provide that one-of-a-kind wood carriage house look. Most specialty glass options are also available in insulated and tempered offerings.







Satin Etch Narrow Reed Rain





Not just any dealer is "authorized" to sell Clopay Garage Doors. When you choose a Clopay Dealer, you're getting dedication to service and dependability unparalleled in the industry. To locate a dealer go to www.clopaydoor.com/dealer or call 1-800-2CLOPAY (225-6729).











